

Positioners suitable for use with the modulating damper actuators LM..A-SR, NM..A-SR, SM..A-SR and GM..A-SR

· For control cabinet mounting



Technical data		
Electrical data	Nominal voltage	AC/DC 24 V
	Nominal voltage frequency	50/60 Hz
	Nominal voltage range	AC 19.228.8 V / DC 19.228.8 V
	Power consumption in operation	0.3 W
	Power consumption for wire sizing	1 VA
	Output power	for a maximum of 10 actuators
	Connection supply / control	Terminals 4 mm ²
Functional data	Positioning signal Y	DC 210 V
	Positioning signal Y note	Max. 1 mA (DC 010V with short connection, terminals 5 / 6)
	Operating range Y note	Reversible operating range DC 010 V or DC 210 V
	Scale	0100% (angle of rotation can be limited mechanically with rotary knob)
Safety	Protection class IEC/EN	III Safety extra-low voltage
	Degree of protection IEC/EN	IP20
	EMC	CE according to 2004/108/EC
	Principle of operation	Type 1.B
	Ambient temperature	-2050°C
	Non-operating temperature	-4080°C
	Humidity test	In according to EN60730-1
	Maintenance	Maintenance-free
Weight	Weight approx.	0.07 kg

Safety notes



- The positioner is not allowed to be used outside the specified field of application, especially in aircraft or in any other airborne means of transport.
- It may only be installed by suitably trained personnel. Any legal regulations or regulations issued by authorities must be observed during assembly.
- The device may only be opened at the manufacturer's site. It does not contain any parts that can be replaced or repaired by the user.
- The device contains electrical and electronic components and is not allowed to be disposed of as household refuse. All locally valid regulations and requirements must be observed.

Product features

Application

The positioner is used for the (remote) control of modulating damper actuators or as a minimum positioner (lower limitation of output signals from modulating controllers). The adjustment range is 0...100% angle of rotation of the connected actuator.

Direct mounting

The positioner is snapped onto a 35 mm DIN rail.

Large range

The positioner is supplied with operating voltage via terminals 1 and 2. Proportional. Proportionate to the position of the rotary knob, a positioning signal Y is generated which is either DC 2...10V or DC 0...10V or a position change occurs at the actuator within the range of 0...100%.



Product features

Easy switching The switching from DC 2...10 V to DC 0...10 V is accomplished by means of a short connection between terminals 5 and 6.

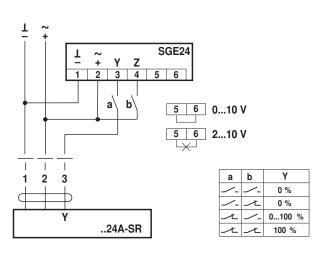
Electrical installation



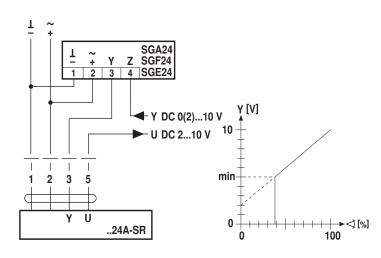
Notes

· Connection via safety isolating transformer.

Wiring diagrams



Minimum limit



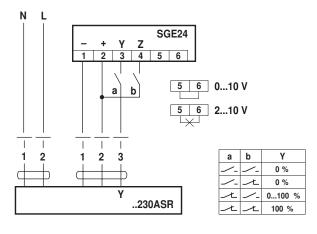


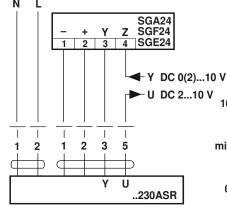
2

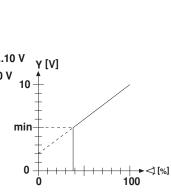
Notes

Caution: Power supply voltage

Minimum limit









Dimensions [mm]

Dimensional drawings

