

Room Sensor Temperature

For measuring the temperature in the room. The room units can be seamlessly connected to existing third-party controllers. With MP-Bus communication and integrated 0...10 V output. Output signal is selectable via NFC.









_	^		
Type	Ove	ervi	iew

Туре	Communication	Output signal active temperature
22RT-19-1	MP-Bus	05 V, 010 V, 210 V

Technical Data		
Electrical data	Power supply DC	24 V, ±20%, 0.5 W
	Power supply AC	24 V, ±20%, 1 VA
	Electrical connection	Spring loaded terminal block 0.251.5 mm ²
	Cable entry	Wire openings at the backside (for In-wall wiring) and top-/bottom side (for On-wall wiring)
Functional data	Application	Air
Measuring data	Measuring values	Temperature
	Measuring range temperature	050°C [30120°F]
	Accuracy temperature active	±0.5°C @ 25°C [±0.9°F @ 77°F]
	Time constant t (63%) in the room	typical 960 s
	Wall coupling factor	52 %
Materials	Housing	white, RAL 9003
Safety data	Ambient humidity	Max. 95% r.H., non-condensing
	Ambient temperature	050°C [30120°F]
	Fluid temperature	050°C [30120°F]
	Storage temperature	-2060°C [-5140°F]
	Protection class IEC/EN	III Protective extra-low voltage (PELV)
	EU Conformity	CE Marking
	Certification IEC/EN	IEC/EN 60730-1 and IEC/EN 60730-2-9
	Degree of protection IEC/EN	IP30
	Quality Standard	ISO 9001



Safety notes



This device has been designed for use in stationary heating, ventilation and air-conditioning systems and must not be used outside the specified field of application. Unauthorised modifications are prohibited. The product must not be used in relation with any equipment that in case of a failure may threaten humans, animals or assets.

Ensure all power is disconnected before installing. Do not connect to live/operating equipment.

Only authorised specialists may carry out installation. All applicable legal or institutional installation regulations must be complied during installation.

The device contains electrical and electronic components and must not be disposed of as household refuse. All locally valid regulations and requirements must be observed.

Remarks

General remarks concerning sensors

The measuring result is influenced by the thermal characteristics of the wall. A solid concrete wall responds to thermal fluctuations within a room slower than a light-weight structure wall. Room temperature sensors installed in flush-mounted boxes have a longer response time to thermal variations. For example, in extreme cases they will detect the radiant heat of the wall even if the air temperature in the room is lower. The quicker the dynamics of the wall (temperature acceptance of the wall) or the longer the selected inquiry interval of the temperature sensor is, the smaller the deviations are.

Build-up of Self-Heating by Electrical Dissipative Power

Temperature sensors with electronic components always have a dissipative power which affects the temperature measurement of the ambient air. The dissipation in active temperature sensors shows a linear increase with rising operating voltage. The dissipative power should be taken into account when measuring temperature. In case of a fixed operating voltage (±0.2 V) this is normally done by adding or reducing a constant offset value. As Belimo transducers work with a variable operating voltage, only one operating voltage can be taken into consideration, for reasons of production engineering. Transducers 0.5...10 V / 4...20 mA have a standard setting at an operating voltage of DC 24 V. That means, that at this voltage, the expected measuring error of the output signal will be the least. For other operating voltages, the offset error will be increased by a changing power loss of the sensor electronics. If a re-calibration should become necessary later directly on the sensor, this can be done by means of a trimming potentiometer on the sensor board.

Scope of delivery

Screws

Accessories

Service tools accessories	Description	Туре
	Belimo Assistant App, Smartphone app for easy commissioning,	Belimo Assistant
	parameterising and maintenance	Арр
	Converter Bluetooth / NEC	7IP-BT-NEC



Service

Operating controls and indicators

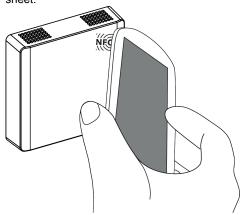
Belimo equipment marked with the NFC logo can be operated and parameterized with the Belimo Assistant App.

Requirement:

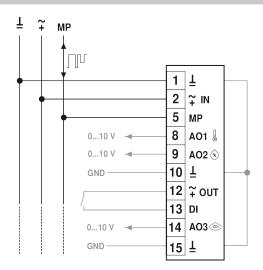
- NFC- or Bluetooth-capable smartphone
- Belimo Assistant App (Google Play & Apple AppStore)

Align NFC-capable smartphone on the sensor so that both NFC antennas are superposed.

Connect Bluetooth-enabled smartphone via the Bluetooth-to-NFC Converter ZIP-BT-NFC to the sensor. Technical data and operation instructions are shown in the ZIP-BT-NFC data sheet



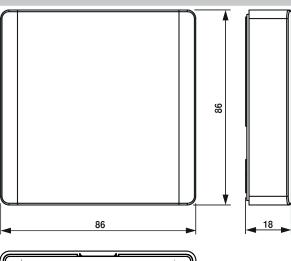
Wiring diagram

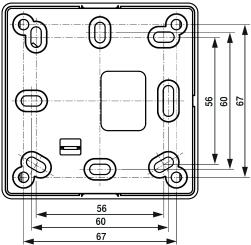




Dimensions

Dimensions





Туре	Weight
22RT-19-1	0.113 kg