

Immersion temperature sensor with fast response characteristics

For temperature measurement of liquid fluids. With 50/100/200 mm stainless steel probe and connection R 1/2". IP65 / NEMA 4 rated enclosure.





T	A	
Type	Ove	rview

Туре	Output signal	Probe length	Probe diameter
01PT-1BH	Pt1000	50 mm	6/4 mm
01PT-1BL	Pt1000	100 mm	6/4 mm
01PT-1BP	Pt1000	200 mm	6/4 mm
01PT-1DH	Ni1000TK5000	50 mm	6/4 mm
01PT-1DL	Ni1000TK5000	100 mm	6/4 mm
01PT-1DP	Ni1000TK5000	200 mm	6/4 mm
01PT-1LH	NTC10k (10k2)	50 mm	6/4 mm
01PT-1LL	NTC10k (10k2)	100 mm	6/4 mm
01PT-1LP	NTC10k (10k2)	200 mm	6/4 mm

Technical Data		
Electrical data	Electrical connection	Removable spring loaded terminal block max 2.5 mm ²
	Cable entry	Cable gland with strain relief Ø68 mm
Functional data	Output signal passive temperature	Pt1000 Ni1000TK5000 NTC10k (10k2)
	Application	Air Water
Measuring data	Measuring values	Temperature
	Measuring range temperature	Pt, Ni : -50160°C [-60320°F] NTC : -50150°C [-60300°F]
	Accuracy temperature passive	Passive Sensors depending on used type Pt: Class B, ±0.3°C @ 0°C [±0.5°F @ 32°F] Ni: ±0.4°C @ 0°C [±0.7°F @ 32°F] NTC: ±0.2°C @ 25°C [±0.35°F @ 77°F]
	Time constant t (63%) in water pipe	typical 2.5 s
Materials	Cable gland	Plug Adapter: PA66, black Nut: PA6, black
	Housing	Cover: Lexan, orange Bottom: Lexan, orange Seal: 0467 NBR70, black UV resistant
	Sensor probe	Stainless steel V4A (1.4404, 1.4571, 1.4301) Thread R 1/2" Nominal pressure PN10



Technical data sheet 01PT-1..

Safety data

Ambient humidity	Max. 95% r.H., non-condensing
Ambient temperature	-3550°C [-30120°F]
Fluid temperature	Pt, Ni : -50160°C [-60320°F] NTC : -50150°C [-60300°F]
Housing surface temperature	Max. 90°C [195°F]
Protection class IEC/EN	III Safety Extra-Low Voltage (SELV)
Protection class UL	UL Class 2 Supply
EU Conformity	CE Marking
Certification IEC/EN	IEC/EN 60730-1
Certification UL	cULus acc. to UL60730-1A/-2-9, CAN/CSA E60730-1:02/-2-9
Degree of protection IEC/EN	IP65
Quality Standard	ISO 9001

Safety notes



This device has been designed for use in stationary heating, ventilation and air-conditioning systems and must not be used outside the specified field of application. Unauthorised modifications are prohibited. The product must not be used in relation with any equipment that in case of a failure may threaten humans, animals or assets.

Ensure all power is disconnected before installing. Do not connect to live/operating equipment.

Only authorised specialists may carry out installation. All applicable legal or institutional installation regulations must be complied during installation.

The device contains electrical and electronic components and must not be disposed of as household refuse. All locally valid regulations and requirements must be observed.

Remarks

General remarks concerning sensors

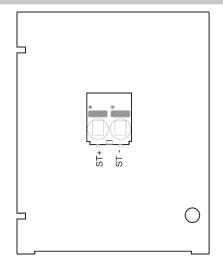
Due to self-heating with 2 wire passive sensors, the supply wire current affects the measurement accuracy, so it should not exceed 1 mA.

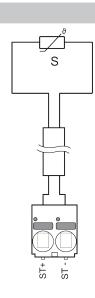
When using lengthy connecting cables (depending on the cross section used), the cable resistance must be taken into account. The lower the impedance of the sensor used, the greater the effect of the line resistance on the measurement, because it generates an offset.

Accessories

Optional accessories	Description	Туре
	Connection adapter, M20, for cable 1 x 6 mm, Multipack 10 pcs.	A-22G-A01.1

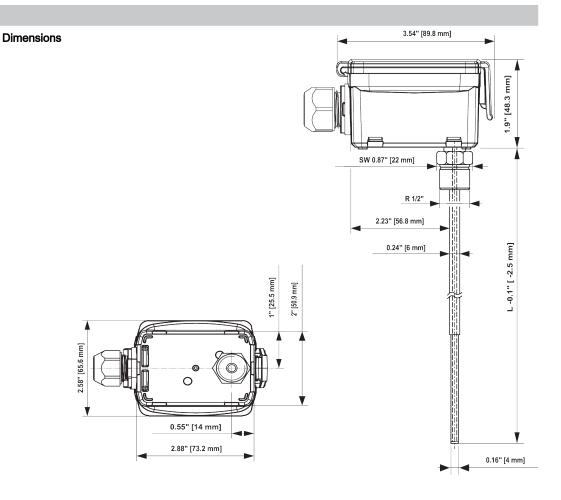
Wiring diagram







Dimensions



Туре
01PT-1BH
01PT-1BL
01PT-1BP
01PT-1DH
01PT-1DL
01PT-1DP
01PT-1LH
01PT-1LL
01PT-1LP

Probe length	Weight
50 mm	0.17 kg
100 mm	0.17 kg
200 mm	0.19 kg
50 mm	0.17 kg
100 mm	0.17 kg
200 mm	0.19 kg
50 mm	0.17 kg
100 mm	0.17 kg
200 mm	0.19 kg