

**Duct/Immersion Temperature Sensor** 

For measuring temperature in duct applications. In connection with a stainless steel or brass thermowell also applicable for pipe applications. IP65 / NEMA 4X rated enclosure.

# **Technical data sheet**

## 01DT-1C.





## **Type Overview**

Туре	Output signal	Probe length	Probe diameter
01DT-1CH	Ni1000	50 mm	6 mm
01DT-1CL	Ni1000	100 mm	6 mm
01DT-1CN	Ni1000	150 mm	6 mm
01DT-1CP	Ni1000	200 mm	6 mm
01DT-1CR	Ni1000	300 mm	6 mm
01DT-1CT	Ni1000	450 mm	6 mm

### **Technical Data**

Electrical data	Electrical connection	Removable spring loaded terminal block max. 2.5 mm <sup>2</sup>
	Cable entry	Cable gland with strain relief Ø68 mm
Functional data	Output signal passive temperature	Ni1000
	Application	Air
		Water
Measuring data	Measuring values	Temperature
	Measuring range temperature	-50160°C [-60320°F]
	Accuracy temperature passive	±0.4°C @ 0°C [±0.7°F @ 32°F]
	Time constant t (63%) in the air duct	typical 210 s @ 0 m/s
		typical 46 s @ 3 m/s
	Time constant t (63%) in water pipe	with thermowell A-22P-A and thermal contact fluid
		typical 7 s with thermowell brass
		typical 9 s with thermowell stainless steel
Materials	Cable gland	Plug Adapter: PA66, black
		Nut: PA6, black
	Housing	Cover: Lexan, orange
		Bottom: Lexan, orange
		Seal: 0467 NBR70, black
		UV resistant



**Technical data sheet** 

Safety data	Ambient humidity	Max. 95% r.H., non-condensing	
	Ambient temperature	-3550°C [-30120°F]	
	Fluid temperature	-50160°C [-60320°F]	
	Housing surface temperature	Max. 90°C [195°F]	
	Protection class IEC/EN	III Safety Extra-Low Voltage (SELV)	
	Protection class UL	UL Class 2 Supply	
	EU Conformity	CE Marking	
	Certification IEC/EN	IEC/EN 60730-1	
	Certification UL	cULus acc. to UL60730-1A/-2-9, CAN/CSA E60730-1:02/-2-9	
	Degree of protection IEC/EN	IP65	
	Quality Standard	ISO 9001	
O state mater			
Safety notes			
Â	<ul> <li>This device has been designed for use in stationary heating, ventilation and air-conditioning systems and must not be used outside the specified field of application. Unauthorised modifications are prohibited. The product must not be used in relation with any equipment that in case of a failure may threaten humans, animals or assets.</li> <li>Ensure all power is disconnected before installing. Do not connect to live/operating equipment.</li> <li>Only authorised specialists may carry out installation. All applicable legal or institutional installation regulations must be complied during installation.</li> </ul>		
	The device contains electrical and electronic components and must not be disposed of as household refuse. All locally valid regulations and requirements must be observed.		
Remarks			
General remarks concerning sensors Due to self-heating with 2 wire p measurement accuracy, so it sh		e sensors, the supply wire current affects the not exceed 1 mA.	
	When using lengthy connecting cables (depending on the cross section used), the cable resistance must be taken into account. The lower the impedance of the sensor used, the greater the effect of the line resistance on the measurement, because it generates an offset		
Scope of delivery			
Scope of delivery	Description	Туре	

Mounting clip, with screws and adhesive foil

A-22D-A11

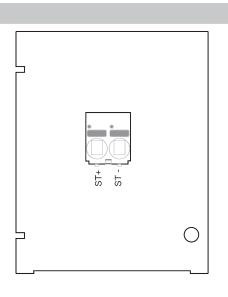


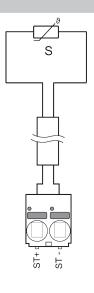




ccessories		
Optional accessories	Description	Туре
	Mounting plate S housing	A-22D-A09
Optional accessories air	Description	Туре
	Mounting flange for sensor probe 6 mm, up to max. 80°C, Plastic	A-22D-A03
	Mounting flange for sensor probe 6 mm, up to max. 260°C, Brass	A-22D-A05
Recommended accessories water	Description	Туре
	Thermowell pocket (fabricated) Stainless steel, 50 mm, G1/2", SW27	A-22P-A06
	Thermowell pocket (fabricated) Stainless steel, 100 mm, G1/2", SW27	A-22P-A08
	Thermowell pocket (fabricated) Stainless steel, 150 mm, G1/2", SW27	A-22P-A10
	Thermowell pocket (fabricated) Stainless steel, 200 mm, G1/2", SW27	A-22P-A12
	Thermowell pocket (fabricated) Stainless steel, 300 mm, G1/2", SW27	A-22P-A14
	Thermowell pocket (fabricated) Stainless steel, 450 mm, G1/2", SW27	A-22P-A16
	Thermowell pocket (fabricated) Brass, 50 mm, R1/2", SW22	A-22P-A18
	Thermowell pocket (fabricated) Brass, 100 mm, R1/2", SW22	A-22P-A20
	Thermowell pocket (fabricated) Brass, 150 mm, R1/2", SW22	A-22P-A22
	Thermowell pocket (fabricated) Brass, 200 mm, R1/2", SW22	A-22P-A24
	Thermowell pocket (fabricated) Brass, 300 mm, R1/2", SW22	A-22P-A26
	Thermowell pocket (fabricated) Brass, 450 mm, R1/2", SW22	A-22P-A28
	Syringe with thermal paste	A-22P-A44
	Compression fitting, Stainless steel, G 1/4" (external thread) for 6 mm, with cutting ring	A-22P-A45
	Adapter for Siemens thermowell pocket	A-22P-A53

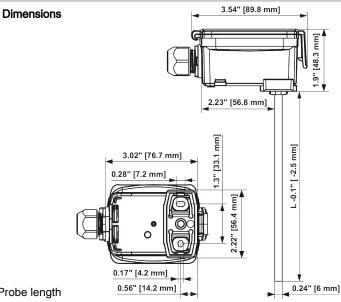
Wiring diagram







#### Dimensions



L = Probe length

Туре	Probe length	Weight
01DT-1CH	50 mm	0.12 kg
01DT-1CL	100 mm	0.12 kg
01DT-1CN	150 mm	0.13 kg
01DT-1CP	200 mm	0.13 kg
01DT-1CR	300 mm	0.14 kg
01DT-1CT	450 mm	0.15 kg