

Duct/Immersion Temperature Sensor

For measuring temperature in duct applications. In connection with a stainless steel or brass thermowell also applicable for pipe applications. IP65 / NEMA 4X rated enclosure.





Type Overview

Туре	Output signal	Probe length	Probe diameter
01DT-1AH	Pt100	50 mm	6 mm
01DT-1AL	Pt100	100 mm	6 mm
01DT-1AN	Pt100	150 mm	6 mm
01DT-1AP	Pt100	200 mm	6 mm
01DT-1AR	Pt100	300 mm	6 mm
01DT-1AT	Pt100	450 mm	6 mm

Technical Data		
Electrical data	Electrical connection	Removable spring loaded terminal block max. 2.5 mm ²
	Cable entry	Cable gland with strain relief Ø68 mm
Functional data	Output signal passive temperature	Pt100
	Application	Air Water
Measuring data	Measuring values	Temperature
	Measuring range temperature	-50160°C [-60320°F]
	Accuracy temperature passive	Class B, ±0.3°C @ 0°C [±0.5°F @ 32° F]
	Time constant t (63%) in the air duct	typical 210 s @ 0 m/s typical 46 s @ 3 m/s
	Time constant t (63%) in water pipe	with thermowell A-22P-A and thermal contact fluid typical 7 s with thermowell brass typical 9 s with thermowell stainless steel
Materials	Cable gland	Plug Adapter: PA66, black Nut: PA6, black
	Housing	Cover: Lexan, orange Bottom: Lexan, orange Seal: 0467 NBR70, black UV resistant



Technical data sheet 01DT-1A..

Safety data

Ambient humidity	Max. 95% r.H., non-condensing	
Ambient temperature	-3550°C [-30120°F]	
Fluid temperature	-50160°C [-60320°F]	
Housing surface temperature	Max. 90°C [195°F]	
Protection class IEC/EN	III Safety Extra-Low Voltage (SELV)	
Protection class UL	UL Class 2 Supply	
EU Conformity	CE Marking	
Certification IEC/EN	IEC/EN 60730-1	
Certification UL	cULus acc. to UL60730-1A/-2-9, CAN/CSA E60730-1:02/-2-9	
Degree of protection IEC/EN	IP65	
Quality Standard	ISO 9001	

Safety notes



This device has been designed for use in stationary heating, ventilation and air-conditioning systems and must not be used outside the specified field of application. Unauthorised modifications are prohibited. The product must not be used in relation with any equipment that in case of a failure may threaten humans, animals or assets.

Ensure all power is disconnected before installing. Do not connect to live/operating equipment.

Only authorised specialists may carry out installation. All applicable legal or institutional installation regulations must be complied during installation.

The device contains electrical and electronic components and must not be disposed of as household refuse. All locally valid regulations and requirements must be observed.

Remarks

General remarks concerning sensors

Due to self-heating with 2 wire passive sensors, the supply wire current affects the measurement accuracy, so it should not exceed 1 mA.

When using lengthy connecting cables (depending on the cross section used), the cable resistance must be taken into account. The lower the impedance of the sensor used, the greater the effect of the line resistance on the measurement, because it generates an offset.

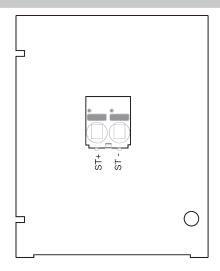
Scope of delivery

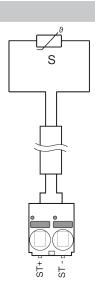
or delivery				
	Scope of delivery	Description	Туре	
		Mounting clip, with screws and adhesive foil	A-22D-A11	



Accessories Description Optional accessories Type A-22D-A09 Mounting plate S housing Description Optional accessories air Type Mounting flange for sensor probe 6 mm, up to max. 80°C, Plastic A-22D-A03 Mounting flange for sensor probe 6 mm, up to max. 260°C, Brass A-22D-A05 Recommended accessories water Description Type Thermowell pocket (fabricated) Stainless steel, 50 mm, G1/2", SW27 A-22P-A06 Thermowell pocket (fabricated) Stainless steel, 100 mm, G1/2", SW27 A-22P-A08 Thermowell pocket (fabricated) Stainless steel, 150 mm, G1/2", SW27 A-22P-A10 Thermowell pocket (fabricated) Stainless steel, 200 mm, G1/2", SW27 A-22P-A12 Thermowell pocket (fabricated) Stainless steel, 300 mm, G1/2", SW27 A-22P-A14 Thermowell pocket (fabricated) Stainless steel, 450 mm, G1/2", SW27 A-22P-A16 Thermowell pocket (fabricated) Brass, 50 mm, R1/2", SW22 A-22P-A18 Thermowell pocket (fabricated) Brass, 100 mm, R1/2", SW22 A-22P-A20 Thermowell pocket (fabricated) Brass, 150 mm, R1/2", SW22 A-22P-A22 Thermowell pocket (fabricated) Brass, 200 mm, R1/2", SW22 A-22P-A24 Thermowell pocket (fabricated) Brass, 300 mm, R1/2", SW22 A-22P-A26 Thermowell pocket (fabricated) Brass, 450 mm, R1/2", SW22 A-22P-A28 Syringe with thermal paste A-22P-A44 Compression fitting, Stainless steel, G 1/4" (external thread) for 6 mm, A-22P-A45 with cutting ring Adapter for Siemens thermowell pocket A-22P-A53

Wiring diagram

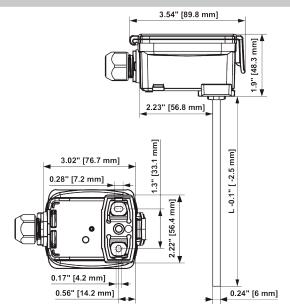






Dimensions

Dimensions



L = Probe length

Туре	Probe length	Weight
01DT-1AH	50 mm	0.12 kg
01DT-1AL	100 mm	0.12 kg
01DT-1AN	150 mm	0.13 kg
01DT-1AP	200 mm	0.13 kg
01DT-1AR	300 mm	0.14 kg
01DT-1AT	450 mm	0.15 kg